Technical data sheet

Cable tray MKS-Magic® 85 FS


Item number: 6059084



Cable tray with integrated quick fastening system. The usable length of the cable tray is 3,000 mm.

The cable tray has continuous side perforations of 7 x 20 mm for the installation of additional connection and mounting components.

From a cable tray width of 200 mm with 30% hole surface, suitable for use under sprinkler systems according to VdS guideline 2092. Continuous equipotential bonding is guaranteed without additional components.





St

Steel

FS

Strip galvanized

Master data

Item number	6059084
Description 1	Cable tray MKSM
Description 2	perforated, quick connector
Manufacturer	OBO
Dimension	85x200x3050
Material	Steel
Surface	Strip galvanized
Surface standard	DIN EN 10346
Smallest sales unit	3
Unit of quantity	Metre
Weight	254.754 kg
Weight unit	kg/100 m

Technical data sheet

Cable tray MKS-Magic® 85 FS





Dimensions B SS SS TX79 TX37

Length	3,050 mm
Width	200 mm
Height	85 mm
Plate thickness	1 mm
Dimension B	200 mm
Dimension L	80 mm
Dimension x	96 mm
Dimension y	162 mm

Technical data

Connector version	Integrated connector
Mounting system fastening type	Floor Ceiling Wall
Walkable	no
Maintain electrical functions	no
With cover	no
Mounting perforation in base	yes
NATO hole pattern	no
Usable cross-section	186 cm ²
Usable cross-section	18600 mm²
Rustproof steel, pickled	no
Side perforation	yes
Wide-span version	no
Magnetic shield insulation with cover	50 dB
Magnetic shield insulation without cover	20 dB
Load test type according to IEC 61537	Type II
Usable length	3000 mm
Type of connector, cable support system	Click fastening

Technical data sheet

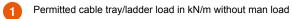
Cable tray MKS-Magic® 85 FS

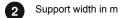


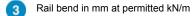


Loads		
	Insertable support spacings, min.	1.5 m
	Insertable support spacings, max.	2.5 m
	NEMA load class	8A
	Support spacing 1.5 m	1.7 kN/m
	Support spacing 2.0 m	1.35 kN/m
	Support spacing 2.5 m	1 kN/m

Load diagram, cable tray, type MKSM 85







Load scheme during testing

Load curve with cable tray/ladder width in mm

Strut bend curve according to support width

